



Overview

Thank you for purchasing Ubiquiti Networks™ TOUGHCable™ PRO cabling.

Ubiquiti offers two different types of industrial-grade TOUGHCable Ethernet Cabling in 1000 ft (304.8 m) lengths and 24 American Wire Gauge (AWG):

- TOUGHCable PRO Category 5e Outdoor Carrier Class Shielded Cable
- TOUGHCable CARRIER Category 5e Outdoor Carrier Class Shielded Cable features an Anti-Crosstalk Divider and additional shielding. TOUGHCable CARRIER is designed to provide optimal performance on Gigabit Ethernet networks.

This Quick Start Guide is designed to provide wiring instructions and includes the warranty terms.

TOUGHCable Ethernet Connectors

Ubiquiti TOUGHCable Ethernet Connectors (sold separately) are specifically designed for use with Ubiquiti TOUGHCable Ethernet Cabling and are offered in 100-count packages. Some of the benefits include:

- Helps protect against Ethernet Electrostatic Discharge (ESD) attacks and Ethernet hardware damage
- · Allows rapid field deployment without soldering

Installation Requirements

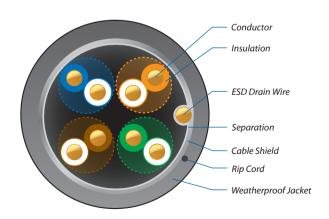
- TOUGHCable Ethernet Cabling
- TOUGHCable Ethernet Connectors
- Wire Strippers/Cutters
- Cable Crimpers
- · Needle-Nose Pliers

TOUGHCable Box

The *Tension Knob* is set to *High* by default. If necessary, the tension can be set to to *Low* or *None*.

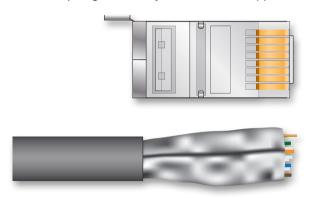


TOUGHCable PRO Cross-Section



Wiring the Cable


1. Use a *TOUGHCable Connector* to gauge how much of the jacket to strip (roughly 22 mm). Mark the appropriate length and strip the necessary length of cable jacket with wire strippers.





Note: Use caution when stripping the jacket from the cable to avoid severing the foil shield protecting the copper drain wire and twisted pair cable.


Carefully fold back the foil shield to expose the drain wire and twisted pair cable.






Note: Do not rip the foil shield completely away so that a portion of it can later be inserted into the *TOUGHCable Connector* to terminate the connection.

3. Carefully fold back the drain wire, numbered 0 in the *Cable Wiring Specification T568B* (see page 8).



4. Cut or tear away the clear plastic wrapping around the twisted pair cable and untwist the wires that are exposed.




5. Place the wires in order as shown below (and as detailed in the *Cable Wiring Specification T568B* on page 8). Ensure the wires are as straight and compact as possible.



6. Use wire cutters to trim the ends of the wires evenly to ensure a straight surface to insert into the *TOUGHCable Connector*.



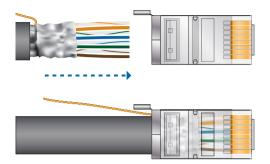
Fold the foil shield back up towards the exposed wires, leaving roughly half the distance exposed while covering the bottom half with the foil. Fold back any excess foil.





Note: Keep the excess foil folded back so the inside is facing out. This ensures proper conductivity of the foil. Keep the drain wire folded back, as this will loop through the drain wire book on the outside of the connector.

Keeping the wires in the correct order, mold the foil firmly around the covered portion of wires and insert the wires carefully into the TOUGHCable Connector.





Note: Ensure that the wires are inserted according to the Cable Wiring Specification T568B. Ensure that the wires are inserted into the TOUGHCable Connector completely and that they make contact with the tip of the connector. The **folded back** (inside) portion of the foil shield must make contact with the metal inside of the TOUGHCable Connector for proper termination and ESD protection. Also, for extra protection and support of the twisted wire cabling inside, ensure that the outer cable jacket fits inside the TOUGHCable Connector prior to crimping in step 10.


9. Place the *TOUGHCable Connector* and twisted pair cable into the cable crimper and press firmly.



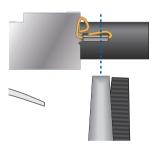


Note: Ensure that the drain wire remains outside of the connector.

10. Feed the exposed portion of drain wire through the drain wire hook on the outside of the connector and fold it over.



11. Crimp the drain wire hook with a pair of needle-nose pliers to create a secure contact between the drain wire and hook.

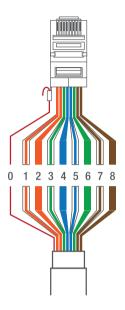


TC-GND Users - If you are using TC-GND TOUGHCable Connectors, then secure the end of the ground wire to a grounding point, such as the tower ground system or a metal mounting bracket.



12. Repeat steps 1-11 for the other end of the cable. Congratulations! Your cable is ready for use.

Cable Wiring Specification T568B



RJ45 Pin Number	Wire Color	Signal Description
0	Copper (PRO) or Silver (CARRIER)	Drain Wire
1	White/Orange	BI_DA +
2	Orange	BI_DA -
3	White/Green	BI_DB +
4	Blue	BI_DC +
5	White/Blue	BI_DC -
6	Green	BI_DB -
7	White/Brown	BI_DD +
8	Brown	BI_DD -

Limited Warranty

UBIQUITI NETWORKS, Inc ("UBIQUITI NETWORKS") warrants that the product(s) furnished hereunder (the "Product(s)") shall be free from defects in material and workmanship for a period of one (1) year from the date of shipment by UBIQUITI NETWORKS under normal use and operation. UBIQUITI NETWORKS' sole and exclusive obligation and liability under the foregoing warranty shall be for UBIQUITI NETWORKS, at its discretion, to repair or replace any Product that fails to conform to the above warranty during the above warranty period. The expense of removal and reinstallation of any Product is not included in this warranty. The warranty period of any repaired or replaced Product shall not extend beyond its original term.

Warranty Conditions

The above warranty does not apply if the Product:

- has been modified and/or altered, or an addition made thereto, except by Ubiquiti Networks, or Ubiquiti Networks' authorized representatives, or as approved by Ubiquiti Networks in writing;
- (II) has been painted, rebranded or physically modified in any way;
- (III) has been damaged due to errors or defects in cabling;
- (IV) has been subjected to misuse, abuse, negligence, abnormal physical, electromagnetic or electrical stress, including lightning strikes, or accident:
- (V) has been damaged or impaired as a result of using third party firmware; or
- (VI) has no original Ubiquiti MAC label, or is missing any other original Ubiquiti label(s).

In addition, the above warranty shall apply only if: the product has been properly installed and used at all times in accordance, and in all material respects, with the applicable Product documentation; all Ethernet cabling runs use CAT5 (or above), and for outdoor installations, shielded Ethernet cabling is used, and for indoor installations, indoor cabling requirements are followed.

Returns

No Products will be accepted for replacement or repair without obtaining a Return Materials Authorization (RMA) number from UBIQUITI NETWORKS during the warranty period, and the Products being received at UBIQUITI NETWORKS' facility freight prepaid in accordance with the RMA process of UBIQUITI NETWORKS. Products returned without an RMA number will not be processed and will be returned freight collect or subject to disposal. Information on the RMA process and obtaining an RMA number can be found at: www.ubnt.com/support/warranty.

Disclaimer

EXCEPT FOR ANY EXPRESS WARRANTIES PROVIDED HEREIN, UBIOUITI NETWORKS, ITS AFFILIATES, AND ITS AND THEIR THIRD PARTY DATA, SERVICE, SOFTWARE AND HARDWARE PROVIDERS HEREBY DISCLAIM AND MAKE NO OTHER REPRESENTATION OR WARRANTY OF ANY KIND, EXPRESS. IMPLIED OR STATUTORY, INCLUDING, BUT NOT LIMITED TO, REPRESENTATIONS. GUARANTEES, OR WARRANTIES OF MERCHANTABILITY, ACCURACY, OUALITY OF SERVICE OR RESULTS, AVAILABILITY, SATISFACTORY OUALITY, LACK OF VIRUSES, OUIET ENJOYMENT, FITNESS FOR A PARTICULAR PURPOSE AND NON-INFRINGEMENT AND ANY WARRANTIES ARISING FROM ANY COURSE OF DEALING, USAGE OR TRADE PRACTICE IN CONNECTION WITH SUCH PRODUCTS AND SERVICES, BUYER ACKNOWLEDGES THAT NEITHER UBIOUITI NETWORKS NOR ITS THIRD PARTY PROVIDERS CONTROL BUYER'S EQUIPMENT OR THE TRANSFER OF DATA OVER COMMUNICATIONS FACILITIES, INCLUDING THE INTERNET, AND THAT THE PRODUCTS AND SERVICES MAY BE SUBJECT. TO LIMITATIONS, INTERRUPTIONS, DELAYS, CANCELLATIONS AND OTHER PROBLEMS INHERENT IN THE USE OF COMMUNICATIONS FACILITIES. UBIOUITI NETWORKS, ITS AFFILIATES AND ITS AND THEIR THIRD PARTY PROVIDERS ARE NOT RESPONSIBLE FOR ANY INTERRUPTIONS, DELAYS, CANCELLATIONS. DELIVERY FAILURES, DATA LOSS, CONTENT CORRUPTION, PACKET LOSS, OR OTHER DAMAGE RESULTING FROM ANY OF THE FOREGOING. In addition, UBIQUITI NETWORKS does not warrant that the operation of the Products will be error-free or that operation will be uninterrupted. In no event shall UBIQUITI NETWORKS be responsible for damages or claims of any nature or description relating to system performance, including coverage, buyer's selection of products (including the Products) for buyer's application and/or failure of products (including the Products) to meet government or regulatory requirements.

Limitation of Liability

EXCEPT TO THE EXTENT PROHIBITED BY LOCAL LAW, IN NO EVENT WILL UBIQUITI OR ITS SUBSIDIARIES, AFFILIATES OR SUPPLIERS BE LIABLE FOR DIRECT, SPECIAL, INCIDENTAL, CONSEQUENTIAL OR OTHER DAMAGES (INCLUDING LOST PROFIT, LOST DATA, OR DOWNTIME COSTS), ARISING OUT OF THE USE, INABILITY TO USE, OR THE RESULTS OF USE OF THE PRODUCT, WHETHER BASED IN WARRANTY, CONTRACT, TORT OR OTHER LEGAL THEORY, AND WHETHER OR NOT ADVISED OF THE POSSIBILITY OF SUCH DAMAGES.

Note

Some countries, states and provinces do not allow exclusions of implied warranties or conditions, so the above exclusion may not apply to you. You may have other rights that vary from country to country, state to state, or province to province. Some countries, states and provinces do not allow the exclusion or limitation of liability for incidental or consequential damages, so the above limitation may not apply to you. EXCEPT TO THE EXTENT ALLOWED BY LOCAL LAW, THESE WARRANTY TERMS DO NOT EXCLUDE, RESTRICT OR MODIFY, AND ARE IN ADDITION TO, THE MANDATORY STATUTORY RIGHTS APPLICABLE TO THE LICENSE OF ANY SOFTWARE (EMBEDDED IN THE PRODUCT) TO YOU. The United Nations Convention on Contracts for the International Sale of Goods shall not apply to any transactions regarding the sale of the Products.

Declaration of Conformity

Českv UBIQUITI NETWORKS tímto probla uie, e tento UBIQUITI

NETWORKS device, je ve shod se základními po adavky a dal ími p [Czech]

íslu n mi ustanoveními sm rnice 1999/5/ES.

Dansk Undertegnede UBIQUITI NETWORKS erklærer herved, at følgende udstyr UBIOUITI NETWORKS device, overholder de væsentlige krav [Danish]

og øvrige relevante krav i direktiv 1999/5/EF.

Nederlands Hierbii verklaart UBIOUITI NETWORKS dat het toestel UBIOUITI [Dutch]

NETWORKS device, in overeenstemming is met de essentiële eisen en de andere relevante bepalingen van richtlijn 1999/5/EG.

Bii deze verklaart UBIOUITI NETWORKS dat deze UBIOUITI NETWORKS device, voldoet aan de essentiële eisen en aan de overige relevante bepalingen van Richtliin 1999/5/EC.

Hereby, UBIOUITI NETWORKS, declares that this UBIQUITI **English**

NETWORKS device, is in compliance with the essential requirements.

and other relevant provisions of Directive 1999/5/EC.

Festi Käesolevaga kinnitab UBIQUITI NETWORKS seadme UBIQUITI

NETWORKS device, vastavust direktiivi 1999/5/EÜ põhinõuetele ja [Estonian] nimetatud direktiivist tulenevatele teistele asiakohastele sätetele.

Suomi UBIOUITI NETWORKS vakuuttaa täten että UBIOUITI NETWORKS device, tyyppinen laite on direktiivin 1999/5/EY oleellisten [Finnish] vaatimusten ja sitä koskevien direktiivin muiden ehtojen

mukainen.

Français Par la présente UBIQUITI NETWORKS déclare que l'appareil UBIOUITI NETWORKS, device est conforme aux exigences [French]

essentielles et aux autres dispositions pertinentes de la directive

1999/5/CE.

Deutsch Hiermit erklärt UBIOUITI NETWORKS, dass sich diese UBIOUITI NETWORKS device, in Übereinstimmung mit den grundlegenden [German]

Anforderungen und den anderen relevanten Vorschriften der

Richtlinie 1999/5/EG befindet". (BMWi)

Ελληνική ΜΕΤΗΝ ΠΑΡΟΥΣΑ UBIQUITI NETWORKS ΔΗΛΩΝΕΙ ΟΤΙ UBIQUITI NETWORKS device, ΣΥΜΜΟΡΦΩΝΕΤΑΙ ΠΡΟΣΤΙΣ ΟΥΣΙΩΔΕΙΣ [Greek]

ΑΠΑΙΤΗΣΕΙΣ ΚΑΙ ΤΙΣ ΛΟΙΠΕΣ ΣΧΕΤΙΚΕΣ ΛΙΑΤΑΞΕΙΣ ΤΗΣ ΟΛΗΓΙΑΣ

1995/5/EK.

[Italian]

Alulírott, UBIQUITI NETWORKS nyilatkozom, hogy a Magyar UBIOUITI NETWORKS device, megfelel a vonatkozó alapyető [Hungarian]

követelményeknek és az 1999/5/EC irányelv egyéb előírásainak.

Íslenska Hér me I sir UBIOUITI NETWORKS vfir ví a UBIOUITI NETWORKS device, er í samræmi vi grunnkröfur og a rar kröfur, sem ger ar eru í [Icelandic]

tilskipun 1999/5/EC.

Italiano Con la presente UBIQUITI NETWORKS dichiara che questo UBIQUITI

NETWORKS device, è conforme ai requisiti essenziali ed alle altre

disposizioni pertinenti stabilite dalla direttiva 1999/5/CE.

Latviski Ar o UBIOUITI NETWORKS deklar, ka UBIOUITI NETWORKS device. atbilst Direkt vas 1999/5/EK b tiskaj m pras b m un citiem ar to saist [Latvian]

taiiem noteikumiem.

Lietuviškai UBIOUITI NETWORKS deklaruoja, kad šis UBIOUITI NETWORKS jrenginys atitinka esminius reikalavimus ir kitas 1999/5/EB [Lithuanian]

Direktyvos nuostatas.

Malti Hawnhekk, UBIOUITI NETWORKS, iiddikiara li dan UBIOUITI NETWORKS device, jikkonforma mal- ti ijiet essenzjali u ma [Maltese]

provvedimenti o rajn relevanti li hemm fid-Dirrettiva 1999/5/EC.

Norsk UBIOUITI NETWORKS erklærer herved at utstyret UBIOUITI NETWORKS device, er i samsvar med de grunnleggende krav og [Norwegian] øyrige relevante kray i direktiv 1999/5/EF.

UBIOUITI NETWORKS t mto vvhlasuie, e UBIOUITI NETWORKS Slovensky device, sp a základné po jadavky a v etky príslu né ustanovenia [Slovak]

Smernice 1999/5/ES.

Svenska Härmed intygar UBIOUITI NETWORKS att denna UBIOUITI NETWORKS device, står I överensstämmelse med de väsentliga [Swedish]

egenskapskray och övriga relevanta bestämmelser som framgår av

direktiv 1999/5/EG.

Español Por medio de la presente UBIQUITI NETWORKS declara que el UBIQUITI NETWORKS device, cumple con los requisitos esenciales [Spanish]

y cualesquiera otras disposiciones aplicables o exigibles de la

Directiva 1999/5/CE.

Polski Niniejszym, firma UBIQUITI NETWORKS o wiadcza, e produkt serii UBIOUITI NETWORKS device, spełnia zasadnicze wymagania i inne [Polish]

istotne postanowienia Dyrektywy 1999/5/EC.

Português UBIOUITI NETWORKS declara que este UBIOUITI NETWORKS device. está conforme com os requisitos essenciais e outras disposições da [Portuguese]

Directiva 1999/5/CE.

Română Prin prezenta, UBIOUITI NETWORKS declară că acest dispozitiv UBIOUITI NETWORKS este în conformitate cu cerintele esentiale si [Romanian]

alte prevederi relevante ale Directivei 1999/5/CE.

Support support.ubnt.com

Wiki Page wiki.ubnt.com

Support Forum **forum.ubnt.com**

Downloads downloads.ubnt.com

