Datasheet

	820fe U
	C C C C C C C C C C C C C C C C C C C
	5750(40)1942 576 576 576 576 576 586 587 587 588
•	LOCAL SICHAL-63/-64.em NOST TUDIT 418m REMOTE SIGNAL-44/-49.em
••••• € 09 → \$ 100 S Backup Bullet 5AC Apply	EXPECTED SATE K CONSIDERATING BORGADING
Wireless Notwork System Wireless Mode Station PtP	D 24 44 DR DR 24 24 46 DR DR 24 24 46 DR DR 24 24 24 24 24 24 24 24 24 24 24 24 24
WIRELESS SSID www.ubnt.com	40 E3
Select SSID Security None >	
RADIO Country United Kingdom	Capacity R. Capacity R. Speed R. + Speed R. + Speed R. + Speed R. = Larcey EATE DISTRIBUTION X 2X 5X 6X 6X 7X 7X 6X
Channel Width Auto - 20/40/80 MHz Control Frequency List Off >	
ANTENNA Antenna Omni - 13 dBi	LOCAL DEVICE ENVIRONMENT E EDUCTORING DEVICEMOND Bullet AC VESION VL12-btd2-3-32877 VC DEVICEMON
Status Configuration Tools Actions	Elvicences



Dual-Band airMAX® AC Radio with Dedicated Wi-Fi Management

Models: B-DB-AC, BulletAC-IP67

airMAX ac Technology for 300+ Mbps Throughput at 5 GHz

Superior Processing by airMAX Engine with Custom IC

Plug and Play Integration with airMAX Antennas



Overview

Installation Options

1

Ubiquiti Networks designed airMAX ac radios for high performance and ease of installation. You have the freedom to deploy the Bullet[™]AC anywhere in the world, as it allows for a high degree of flexibility in configuring channel bandwidths (subject to local country regulations).

Zero-Variable Deployment

The Bullet AC eliminates the need to use RF cables and requires no special antenna or tools to install. There are no radio card / host board issues, no RF cable quality concerns, no mechanical stability concerns, and no enclosure mounting requirements. With the Bullet AC, operators can just plug in and go.

Software airOS[°]8

airOS[®] 8 is the revolutionary operating system for Ubiquiti[®] airMAX ac products.

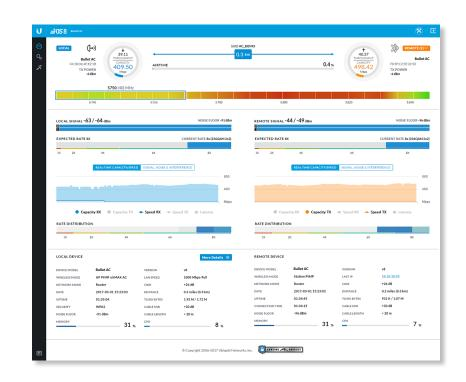
Powerful Wireless Features

- Access Point PtMP airMAX Mixed
 Mode
- airMAX ac Protocol Support
- Long-Range Point-to-Point (PtP) Link Mode
- Selectable Channel Width
 - PtP: 10/20/30/40/50/60/80 MHz
- PtMP: 10/20/30/40 MHz
- Automatic Channel Selection
- Transmit Power Control: Automatic/Manual
- Automatic Distance Selection (ACK Timing)
- Strongest WPA2 Security

Usability Enhancements

- airMagic[®] Channel Selection Tool
- Redesigned User Interface
- Dynamic Configuration Changes
- Instant Input Validation
- HTML5 Technology
- Optimization for Mobile Devices
- Detailed Device Statistics
- Comprehensive Array of Diagnostic Tools, including RF Diagnostics and airView[®] Spectrum Analyzer





Advanced RF Analytics

airMAX ac devices feature a multi-radio architecture to power a revolutionary RF analytics engine.

An independent processor on the PCBA powers a second, dedicated radio, which persistently analyzes the full 5 GHz spectrum and every received symbol to provide you with the most advanced RF analytics in the industry.

Data from the spectrum analysis and RF performance monitoring is displayed on the Dashboard and airView Spectrum Analyzer.

Real-Time Reporting

airOS 8 displays the following RF information:

- Persistent RF Error Vector Magnitude (EVM) constellation diagrams
- Signal, Noise, and Interference (SNI) diagrams
- Noise Floor diagrams
- Expected/Current Rate diagrams

Spectral Analysis

airView allows you to identify noise signatures and plan your networks to minimize noise interference. airView performs the following functions:

- Constantly monitors environmental noise
- Collects energy data points in real-time spectral views
- Helps optimize channel selection, network design, and wireless performance

airView runs in the background without disabling the wireless link, so there is no disruption to the network.

In airView, there are three spectral views, each of which represents different data.

- Waterfall Aggregate energy collected for each frequency
- Waveform Aggregate energy collected
- Ambient Noise Level Background noise energy shown as a function of frequency

airView provides powerful spectrum analyzer functionality, eliminating the need to rent or purchase additional equipment for conducting site surveys.

Multi-Radio Architecture



Constellation Diagram

LOCAL RX		REMOTE RX	
DEVICE NAME	Bullet SAC	DEVICE NAME	Bullet SAC
CINR	34 dB	CINR	32 68
POWER	-55 dBm	POWER	-55 dBm
*******			Chielenala and 16
*******	1 2 2 3 5 5 7 7 7 4	*******	12
汉宗文书书书书书 19 F F F F F F F F F F F F F F F F F F F	***************************************	*******	***********
********	********	*******	
*******	0	*******	
*******	***************************************	*******	
********		********	· · · · · · · · · · · · · · · · · · ·
*******	**************************************	44844493	*********
*******	0 4 8 12 16 ¹⁶	6 -12 -8 -4	0 4 8 12 16 ¹⁴

SNI Diagram



Dedicated Spectral Analysis



Technology airMAX®

Unlike standard Wi-Fi protocol, Ubiquiti's Time Division Multiple Access (TDMA) airMAX ac protocol allows each client to send and receive data using pre-designated time slots scheduled by an intelligent AP controller.

This time slot method eliminates hidden node collisions and maximizes airtime efficiency, so airMAX ac technology provides performance improvements in latency, noise immunity, scalability, and throughput compared to other outdoor systems in its class.

Intelligent Qos Priority assigned to voice/video for seamless streaming.

Scalability High capacity and scalability.

Long Distance Capable of high-speed, carrier-class links.

Superior Performance

The next-generation airMAX ac technology boosts the advantages of our proprietary TDMA protocol.

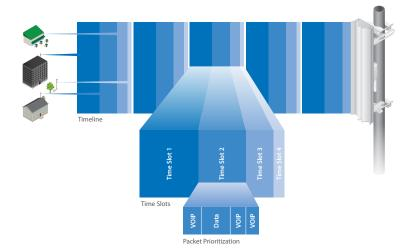
Ubiquiti's airMAX engine with custom IC dramatically improves TDMA latency and network scalability. The custom silicon provides hardware acceleration capabilities to the airMAX scheduler, to support the high data rates and dense modulation used in airMAX ac technology.

Throughput Breakthrough

airMAX ac supports high data rates, which require dense modulation: 256QAM – a significant increase from 64QAM, which is used in airMAX.

With their use of proprietary airMAX ac technology, airMAX ac products supports up to 500+ Mbps (maximum 80 MHz channel width) real TCP/IP throughput – up to triple the throughput of standard airMAX products.

airMAX ac TDMA Technology

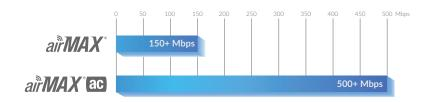


Up to 100 airMAX ac stations can be connected to an airMAX ac Sector; four airMAX ac stations are shown to illustrate the general concept.

airMAX ac Network Scalability



Superior Throughput Performance



Hardware Overview

The Bullet AC is a fully integrated radio that delivers up to 300+ Mbps Real TCP/IP throughput.

Features

Dual-Band Frequency The Bullet AC covers both 2.4 and 5 GHz radio bands, covering a wide range of frequencies that work well for both short and long-distance links.

Output Power The B-DB-AC offers up to 22 dBm of output power, while the BulletAC-IP67 offers 21 dBm.

Passive Power over Ethernet (PoE) 24V Passive PoE functionality is included. Both power and data are carried over a single Ethernet cable to the Bullet AC. Use a PoE Adapter (not included) or an optional PoE switch.

Weatherproof Design The durable casing of the Bullet AC can withstand nature's harshest outdoor elements. The BulletAC-IP67 features a robust IP67 weather-resistant body that protects against dust and water.

Plug and Play Integration No special tools or antennas are required to install the Bullet AC. Simply plug in and go.



Model: B-DB-AC









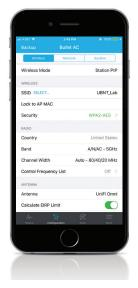
UNMS App

The Bullet AC integrates a separate Wi-Fi radio for fast and easy setup using the Ubiquiti Network Management System (UNMS) app on your mobile device.

Accessing airOS via Wi-Fi

The UNMS[™] app provides instant accessibility to the airOS configuration interface and can be downloaded from the App Store[®] (iOS) or Google Play[™] (Android). UNMS allows you to set up, configure, and manage your device, and offers various configuration options once you're connected or logged in.

UNMS Configuration Screen



Specifications

B-DB-AC			
Dimensions	190 x 46 x 46 mm (7.48 x 1.81 x 1.81")		
Weight	116 g (4.09 oz)		
Enclosure	Polycarbonate		
Networking Interface	Gigabit Ethernet Port		
Antenna Connector	N-Type Connector		
Throughput 2.4 GHz 5 GHz	160+ Mbps 300+ Mbps		
Max. Power Consumption	8W		
Output Power	22 dBm		
Power Supply	24VDC, 0.3A (Minimum)		
Power Method	24V Passive PoE (Pairs 4, 5+; 7, 8 Return)		
ESD/EMP Protection	± 24 kV Contact / Air		
Operating Temperature	-40 to 70° C (-40 to 158° F)		
Operating Humidity	5 to 95% Noncondensing		
Shock and Vibration	ETSI300-019-1.4		
Certifications	CE, FCC, IC		

B-DB-AC Output Power: 22 dBm							
	TX Power Specifications			RX Power Specifications			
Modulation	Data Rate	Avg. TX	Tolerance	Modulation	Data Rate	Sensitivity	Tolerance
	1x BPSK (1/2)	22 dBm	± 2 dB	airMAX ac	1x BPSK (1/2)	-93 dBm	± 2 dB
	2x QPSK (1/2)	22 dBm	$\pm 2 dB$		2x QPSK (1/2)	-92 dBm	± 2 dB
	2x QPSK (¾)	22 dBm	± 2 dB		2x QPSK (¾)	-89 dBm	± 2 dB
ac	4x 16QAM (1/2)	22 dBm	$\pm 2 dB$		4x 16QAM (1/2)	-87 dBm	± 2 dB
	4x 16QAM (¾)	22 dBm	± 2 dB		4x 16QAM (¾)	-83 dBm	± 2 dB
airMAX	6x 64QAM (⅔)	22 dBm	$\pm 2 dB$		6x 64QAM (⅔)	-80 dBm	± 2 dB
ai	6x 64QAM (¾)	21 dBm	± 2 dB		6x 64QAM (¾)	-74 dBm	± 2 dB
	6x 64QAM (%)	20 dBm	$\pm 2 dB$		6x 64QAM (%)	-71 dBm	± 2 dB
	8x 256QAM (¾)	18 dBm	± 2 dB		8x 256QAM (¾)	-66 dBm	± 2 dB
	8x 256QAM (%)	18 dBm	± 2 dB		8x 256QAM (%)	-62 dBm	± 2 dB

	Operating Frequency (MHz)			
Worldwide			2412 - 2472 5150 - 5875	
USA	2412 - 2462			
	U-NII-1 5150 - 5250	U-NII-3 5725 - 5850		

Management Radio (MHz)			
Worldwide	2412 - 2472		
USA	2412 - 2462		

Specifications

BulletAC-IP67			
Dimensions	190 x 46 x 46 mm (7.48 x 1.81 x 1.81")		
Weight	213 g (7.51 oz)		
Enclosure	Aluminum and Rubber		
Networking Interface	Gigabit Ethernet Port		
Antenna Connector	N-Type Connector		
Throughput 2.4 GHz 5 GHz	160+ Mbps 300+ Mbps		
Max. Power Consumption	7W		
Output Power	21 dBm		
Power Supply	24VDC, 0.3A (Minimum)		
Power Method	24V Passive PoE (Pairs 4, 5+; 7, 8 Return)		
ESD/EMP Protection	± 24 kV Contact / Air		
Operating Temperature	-40 to 70° C (-40 to 158° F)		
Operating Humidity	5 to 95% Noncondensing		
Shock and Vibration	ETSI300-019-1.4		
Certifications	CE, FCC, IC		

BulletAC-IP67 Output Power: 21 dBm							
	TX Power Specifications			RX Power Specifications			
Modulation	Data Rate	Avg. TX	Tolerance	Modulation	Data Rate	Sensitivity	Tolerance
	1x BPSK (½) 21 dBm ± 2 dB	1x BPSK (1/2)	-93 dBm	±2dB			
	2x QPSK (1/2)	21 dBm	$\pm 2 \text{ dB}$		2x QPSK (1/2)	-92 dBm	±2 dB
	2x QPSK (¾)	21 dBm	± 2 dB	4X ac	2x QPSK (¾)	-89 dBm	± 2 dB
ac	4x 16QAM (½)	21 dBm	$\pm 2 \text{ dB}$		4x 16QAM (1/2)	-87 dBm	±2 dB
	4x 16QAM (¾)	21 dBm	$\pm 2 \text{ dB}$		4x 16QAM (¾)	-83 dBm	± 2 dB
airMAX	6x 64QAM (⅔)	21 dBm	$\pm 2 \text{ dB}$	airMAX	6x 64QAM (⅔)	-80 dBm	±2 dB
<u>.</u>	6x 64QAM (¾)	20 dBm	$\pm 2 \text{ dB}$	a:	6x 64QAM (¾)	-74 dBm	± 2 dB
	6x 64QAM (%)	19 dBm	$\pm 2 \text{ dB}$		6x 64QAM (%)	-71 dBm	±2 dB
	8x 256QAM (¾)	17 dBm	$\pm 2 \text{ dB}$		8x 256QAM (¾)	-66 dBm	±2dB
	8x 256QAM (%)	17 dBm	$\pm 2 \text{ dB}$		8x 256QAM (%)	-62 dBm	±2 dB

Operating Frequency (MHz)						
Worldwide			2412 - 2472 5150 - 5875			
USA	ISA 2412 - 2462					
	U-NII-1 5150 - 5250	U-NII-3 5725 - 5850				

	Management Radio (MHz)
Worldwide	2412 - 2472
USA	2412 - 2462

©2014-2018 Ubiquiti Networks, Inc. All rights reserved. Ubiquiti, Ubiquiti Networks, the Ubiquiti U logo, airMAX, airOS, airView, airMagic, and Bullet are trademarks or registered trademarks of Ubiquiti Networks, Inc. in the United States and in other countries. Apple and the Apple logo are trademarks of Apple Inc., registered in the U.S. and other countries. App Store is a service mark of Apple Inc., registered in the U.S. and other countries. Android, Google, Google Play, the Google Play logo and other marks are trademarks of Google Inc. All other trademarks are the property of their respective owners.

