



Shielded airMAX<sup>®</sup> ac Radio with Isolation Antenna Model: IS-5AC

Interchangeable High-Isolation Horn Antenna

All-Metal, Shielded Radio Base

airMAX ac Processor for Superior Performance



## Overview

Ubiquiti Networks launches the latest generation of airMAX ac CPE (Customer Premises Equipment) with dedicated Wi-Fi management, the lsoStation<sup>™</sup> 5AC.

#### **Improved Noise Immunity**

The IsoStation 5AC provides high isolation solutions in fixed beamwidth increments through interchangeable horn antennas that have been optimized for an urban environment. The tailored antenna radiation patterns spatially filters both in-band and out-of-band spurious RF emissions to increase the noise immunity of the IsoStation 5AC. This feature is especially important in an increasingly congested RF environment.

### Modular Design

The interchangeable antenna improves beam-shaping for specific deployment needs. By default, the IsoStation 5AC includes the symmetrical horn antenna with 45° beamwidth.

### Scalability

Horn antennas increase co-location performance without sacrificing gain.

Symmetrical horn antennas (30° and 45° versions) offer breakthrough scalability options for wireless systems. Unique beam performance and great co-location characteristics allow for a higher density of sectors than traditional sector technology.

#### **Enhanced Co-Location**

Asymmetrical horn antennas (60° and 90° versions) are designed to have attenuated side lobes and extremely low back radiation. They offer best front-to-back ratio in the industry and the lowest side lobe radiation. Asymmetrical horn antennas are ideal for cluster sector installations with high co-location requirements.

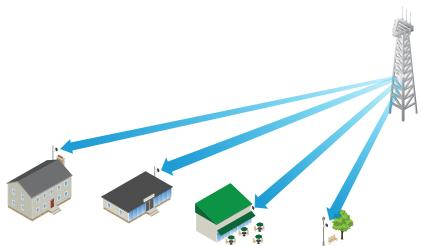
#### **Extended Performance**

A robust dish antenna, model U-OMT-Dish, offers excellent beam directivity with 27 dBi of gain. It can be paired with the IsoStation 5AC to extend radio performance for a greater number of WISP customers.

Providing high throughput and an innovative form factor, the IsoStation 5AC is versatile and cost-effective to deploy.

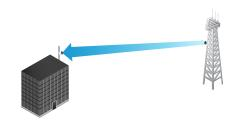
#### **Application Example**

#### **PtMP Client Links**




The IsoStation<sup>™</sup> 5AC is used as a CPE device for each client in an airMAX PtMP (Point-to-MultiPoint) network.





Use an IsoStation 5AC on each side of a PtP (Point-to-Point) link.

## **Beam Performance Perfected**



# Datasheet

# Software airos®

Sporting an all-new design for improved usability, airOS® v8 is the revolutionary operating system for Ubiquiti® airMAX ac products.

## **Powerful Wireless Features**

- Access Point PtMP airMAX Mixed Mode
- airMAX ac Protocol Support
- Long-Range Point-to-Point (PtP) Link Mode
- Selectable Channel Width
- PtP: 10/20/30/40/50/60/80 MHz
- PtMP: 10/20/30/40 MHz
- Automatic Channel Selection
- Transmit Power Control: Automatic/Manual
- Automatic Distance Selection (ACK Timing)
- Strongest WPA2 Security

#### **Usability Enhancements**

- airMagic<sup>®</sup> Channel Selection Tool
- Dynamic Configuration Changes
- Instant Input Validation
- Redesigned User Interface
- HTML5 Technology
- Optimization for Mobile Devices
- Detailed Device Statistics
- Diagnostic Tools, including Ethernet Cabling Test, RF Diagnostics, and airView<sup>®</sup> Spectrum Analyzer

# **UNMS** App

The IsoStation 5AC integrates a separate Wi-Fi radio for fast and easy setup using your mobile device.

## Accessing airOS via Wi-Fi

The UNMS<sup>™</sup> (Ubiquiti<sup>®</sup> Network Management System) app provides instant accessibility to the airOS configuration interface and can be downloaded from the App Store<sup>®</sup> (iOS) or Google Play<sup>™</sup> (Android). UNMS allows you to set up, configure, and manage the IsoStation 5AC and offers various configuration options once you're connected or logged in.

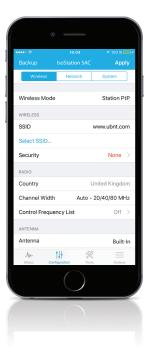
## Dashboard



## Wireless Settings

aPOS'8 INSTATION MAC - AP					*
		WIRELESS NETWORK	SERVICES SYSTEM		
	Basic Wireless Settings				
	WIRELESS MODE (7)	Station PtP $\lor$	ANTENNA	Feed only - 3 dBi 🗠	
	SSID	select	CALCULATE EIRP LIMIT	ON	
	LOCK TO AP MAC		ANTENNA GAIN	3 dBi	
	COUNTRY		OUTPUT POWER	25 döm	
	CHANNEL WIDTH	Auto 20/40/80 MHz 🗠	AUTO ADJUST DISTANCE	ON	
	CONTROL FREQUENCY SCAN LIST, MHz	OFF	DISTANCE	0.4 ml. 0.6 km	
			MAX TX BATE	Auto 🗸	
		SECURITY WPA AUTHENTICATION WPA PRESHARED KEY			
		WPA PRESHARED KEY	SHOW		
	Advanced				
	AGGREGATION FRAMES	32	SENSITIVITY THRESHOLD	OFF	
		TEST CHANGES REVERT	DIANGES SAVE CHANGES		
4					

## **UNMS** Configuration



#### **Advanced RF Analytics**

airMAX ac devices feature a multi-radio architecture to power a revolutionary RF analytics engine.

An independent processor on the PCBA powers a second, dedicated radio, which persistently analyzes the full 5 GHz spectrum and every received symbol to provide you with the most advanced RF analytics in the industry.

#### **Real-Time Reporting**

airOS 8 displays the following RF information:

- Persistent RF Error Vector Magnitude (EVM) constellation diagrams
- Carrier to Interference-plus-Noise Ratio (CINR) histograms
- Signal-to-Noise Ratio (SNR) time series plots

#### **Spectral Analysis**

airView allows you to identify noise signatures and plan your networks to minimize noise interference. airView performs the following functions:

- Constantly monitors environmental noise
- Collects energy data points in real-time spectral views
- Helps optimize channel selection, network design, and wireless performance


airView runs in the background without disabling the wireless link, so there is no disruption to the network.

In airView, there are three spectral views, each of which represents different data.

- Waterfall Aggregate energy collected for each frequency
- Waveform Aggregate energy collected
- Ambient Noise Level Background noise energy shown as a function of frequency

airView provides powerful spectrum analyzer functionality, eliminating the need to rent or purchase additional equipment for conducting site surveys.

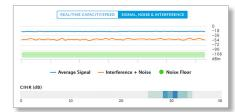
#### **Multi-Radio Architecture**



#### **Constellation Diagrams**

LOCAL CINR POWER		PrismStation 5AC 26 dB -30 dBm					
*	*		*	100	æ	2	-dir
6	-		-	.80	-	1	10
ř		-38	4	16	20	-	-
6	.91	-	4	۰	-	дų,	46
jî),		.16	4	ŝø		-16.	.01
ġ.	18		-	+	.10	10	<b>*</b>
R	\$	ń.	à.	<u>ن</u> و:	<b>'</b> @5	٠.	ź,
6	-36		-45	10	16	10	

#### **SNI Diagram and CINR Histogram**



#### **Dedicated Spectral Analysis**



# DATASHEET

# Technology airMAX®

Unlike standard Wi-Fi protocol, Ubiquiti's Time Division Multiple Access (TDMA) airMAX protocol allows each client to send and receive data using pre-designated time slots scheduled by an intelligent AP controller.

This time slot method eliminates hidden node collisions and maximizes airtime efficiency, so airMAX technology provides performance improvements in latency, noise immunity, scalability, and throughput compared to other outdoor systems in its class.

**Intelligent QoS** Priority assigned to voice/video for seamless streaming.

**Scalability** High capacity and scalability.

**Long Distance** Capable of high-speed, carrier-class links.

#### **Superior Performance**

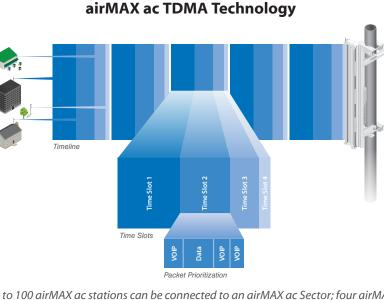
The next-generation airMAX ac technology boosts the advantages of our proprietary TDMA protocol.

Ubiquiti's airMAX engine with custom IC dramatically improves TDMA latency and network scalability. The custom silicon provides hardware acceleration capabilities to the airMAX scheduler, to support the high data rates and dense modulation used in airMAX ac technology.

## Throughput Breakthrough

airMAX ac supports high data rates, which require dense modulation: 256QAM – a significant increase from 64QAM, which is used in airMAX.

With their use of proprietary airMAX ac technology, airMAX ac products supports up to 450+ Mbps real TCP/IP throughput – up to triple the throughput of standard airMAX products.

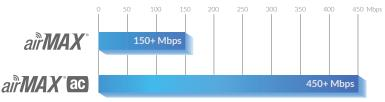


Up to 100 airMAX ac stations can be connected to an airMAX ac Sector; four airMAX ac stations are shown to illustrate the general concept.

#### airMAX Network Scalability



#### Superior Throughput Performance



# **Hardware Overview**

Using airMAX ac technology, the IsoStation 5AC supports up to 450+ Mbps real TCP/IP throughput. It also offers the following features:

- Interchangeable antennas for enhanced beam shaping
- Horn feed comes directly from the radio input/output so connectors are eliminated
- Single button release for ease of changing antennas
- · All metal, shielded radio base
- Metal strap for quick and simple mounting



Pole-Mounting of the IsoStation 5AC

# **Mounting Flexibility**

## OMT-Mount Optional Mounting Bracket



An optional mounting bracket, model U-OMT-MOUNT, allows for  $\pm$  20° tilt adjustments of the horn's elevation. This pole-mounting method enables easy adjustments depending on your deployment needs.



Pole-Mounting Using the U-OMT-MOUNT

# **Antenna Options**

#### Horn Antennas

The IsoStation 5AC comes with a 45° isolation antenna. We offer three optional antennas with precise radiation angles for specific beam shaping, so you can customize the IsoStation 5AC for your specific installation requirements:

- 30°
- 60°
- 90°

All horn antennas are optimized for co-location. The asymmetrical versions (60° and 90°) narrow the elevation pattern to increase gain where users need it.

## Horn 5 Horn Antenna Model Comparison



Switching Out the 45° Horn Antenna



# U OMT-Dish

#### **Dish Antenna**

Pair the IsoStation 5AC with a robust dish antenna, model U-OMT-Dish, to provide SISO or 2x2 MIMO, dual-polarity performance as a client in a PtMP link. This radio/antenna combination delivers bandwidth to an extended number of WISP customers.

- · Dish reflector design for excellent beam directivity
- Industrial-strength hardware for outdoor use
- HPOL and VPOL Beamwidth: 6.5°
- Antenna gain: 27 dBi



# **Specifications**

	IS-5AC
Dimensions With Horn Without Horn	174 x 174 x 150 mm (6.85 x 6.85 x 5.91") 131 x 131 x 65 mm (5.16 x 5.16 x 2.56")
Weight With Horn Without Horn	725.7 g (1.6 lb 408.2 g (0.9 lb
Max. Power Consumption	8.5W
Power Supply	24V, 0.5A Gigabit PoE Adapter
Power Method	Passive PoE (Pairs 4, 5+; 7, 8 Return)
Gain	14 dB
Beamwidth	45° (Default Horn)
Networking Interface	(1) 10/100/1000 Ethernet Port
Processor Specs	MIPS 74 Ko
Memory	64 MB DDR2
LED	(1) Power
Mounting	Pole-Mount
Wind Loading	36 N @ 200 km/h (8.09 lbf @ 125 mph
Wind Survivability	200 km/h (125 mph
ESD/EMP Protection	± 24 kV Contact/Air
Operating Temperature	-40 to 70° C (-40 to 158° F
Operating Humidity	5 to 95% Noncondensing
Certifications	FCC, IC, CE

Operating Frequency (MHz)						
Worldwide		5150 - 5875				
USA	U-NII-1: 5150 - 5250	U-NII-3: 5725 - 5850				

Worldwide	2412 - 2472
USA	2412 - 2462

IS-5AC Output Power: 25 dBm								
	TX Power Speci	fications		RX Power Specifications				
Modulation	Data Rate	Avg. TX	Tolerance	Modulation	Data Rate	Sensitivity	Tolerance	
	1x BPSK (1/2)	25 dBm	± 2 dB		1x BPSK (1/2)	-96 dBm	± 2 dB	
	2x QPSK (1/2)	25 dBm	± 2 dB		2x QPSK (1/2)	-95 dBm	± 2 dB	
	2x QPSK (¾)	25 dBm	± 2 dB		2x QPSK (¾)	-92 dBm	± 2 dB	
ac	4x 16QAM (1/2)	25 dBm	± 2 dB	airMAX ac	4x 16QAM (½)	-90 dBm	± 2 dB	
	4x 16QAM (¾)	25 dBm	± 2 dB		4x 16QAM (¾)	-86 dBm	± 2 dB	
airMAX	6x 64QAM (⅔)	25 dBm	± 2 dB		6x 64QAM (⅔)	-83 dBm	± 2 dB	
ai	6x 64QAM (¾)	24 dBm	± 2 dB	ai	6x 64QAM (¾)	-77 dBm	± 2 dB	
	6x 64QAM (5%)	23 dBm	± 2 dB		6x 64QAM (%)	-74 dBm	± 2 dB	
	8x 256QAM (¾)	21 dBm	± 2 dB		8x 256QAM (¾)	-69 dBm	± 2 dB	
	8x 256QAM (%)	21 dBm	± 2 dB		8x 256QAM (%)	-65 dBm	± 2 dB	

DATASHEET

Vertical Elevation

90

0dB

-5dB

-10dB

-15dB

-20dB

-25dB

30dB

-90

90

0dB

-5dB

-10dB

-15dB

-20dB

-25øB 30dB

-90

60

-60

60

-60

30

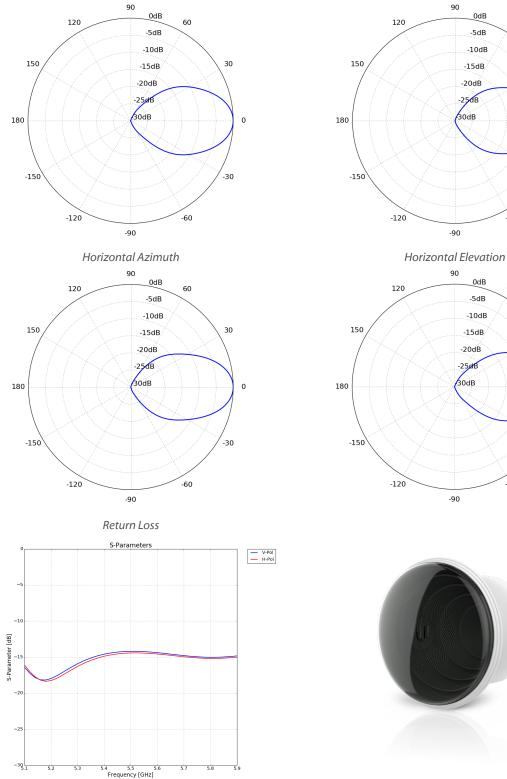
-30

30

-30

0

0



Vertical Azimuth

Specifications are subject to change. Ubiquiti products are sold with a limited warranty described at: www.ubnt.com/support/warranty ©2017-2018 Ubiquiti Networks, Inc. All rights reserved. Ubiquiti, Ubiquiti Networks, the Ubiquiti U logo, airMagic, airMAX, airOS, airPrism, airView, Horn, IsoStation, and UNMS are trademarks or registered trademarks of Ubiquiti Networks, Inc. in the United States and in other countries. Apple and the Apple logo are trademarks of Apple Inc., registered in the U.S. and other countries. App Store is a service mark of Apple Inc., registered in the U.S. and other countries. Android, Google, Google Play, the Google Play logo and other marks are trademarks of Google Inc. All other trademarks are the property of their respective owners.

